**IOT EXPERTS** 



Multi-4C/LPCle















# >>> Features

- 4 Ports Serial Card
- Supports PCI Express Base Specification Rev. 2.0
- RS-232 or RS-422/485(Combo) Interface: 4 ports
- 256 byte FIFO, the Largest Size in the World
- Maximum Communication Speed: 921.6kbps
- Power Supply from pin #9: 5 or 12 V
- Auto Toggling: Automatic control I/O of the Bus for RS-422/485
- Slew-rate Limit Control
- 15kV Surge Protection

## Overview

Multi-4C/LPCle is equipped with PCle to PCl Bridge and SB16C1054PCI, powerful semiconductor designed by SystemBase. The SB16C1054PCI semiconductor is a UART designed for PCI Bus which has the 256 byte FIFO, the largest in the world. There are no overrun when communicating with 921.6kbps. It has all the necessary components for the serial communication that the developers do not require additional components to design the product. There are RS-232 and RS-422/485 (Combo) models. It is ideal for POS, medical use, factory automation and building automation field.

### Power Supply through Pin #9

The Multi-4C/LPCIe is designed to supply 5 or 12 volt power through pin #9 to power the external device. This function is ideal for connecting low power device such as barcode readers or POS printers, eliminating the need for an external power supply.

#### **Auto Toggling**

The Multi-4C/LPCIe has a built-in hardware feature that performs automatic toggling to prevent devices from sending data at the same time causing a crash. This operation is crucial when multiple devices are connected to prevent electrical collisions that lead to errors and unstable communication.

### Slew-Rate Limit Control

The Multi-4C/LPCle is equipped with Slew Rate limit control for RS-422/485 interface and when enabled it minimizes EMI emissions which may cause data transmission errors. When Slew Rate is used maximum communication speed is 250kbps. This function is recommended in many medical applications.

# Specification

## Bus Interface

Specification	PCI Express Base Specification Rev. 2.0
opoomouton.	. C. Express Pass openingation for Ele

#### Serial

Interface	RS-232, RS-422/485 (Combo)
Number of ports	4
Maximum Speed	921.6 kbps (For 5.3Mbps model, please contact our sales representative.)
Signal Lines	RS-232: TXD, RXD, DTR, DSR, RTS, CTS, DCD, GND, RI (5V or 12V) RS-422: TXD+, TXD-, RXD+, RXD- RS-485: TRXD+, TRXD-
Protection	Built-in ESD Protection: ±15kV
Flow Control	RTS/CTS, XON/XOFF (by Hardware or Software)
Data Crash Prevention	Auto Toggling (by Hardware or Software)

### Hardware

Controller	SB16C1054PCI
Board Connector	DB44 (Female)
Cable	DB44 (Male) to DE-09P (DB9 Male)

#### *Software*

OS	Windows 7/ 2008/ 8.1/ 10/ 2012
	LINUX
Utility	TestView™

## **Operating Environment**

Operating Temperature	0 ~ 50 °C
Storing Temperature	-20 ~ 70 °C
Humidity	5 ~ 95% Non-Condensing

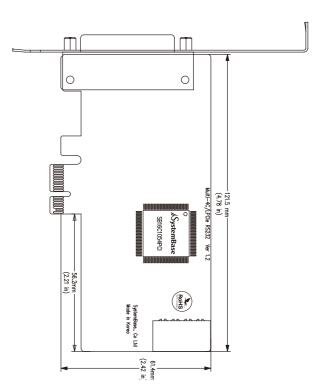
## **Certifications**

KC, CE, FCC

# Ordering Information

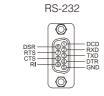
Multi-4C/LPCIe 232	Multi-4C/LPCle D-sub 9-pin Male RS-232 Board, CD(Driver, Manual and Utility)
Multi-4C/LPCIe Combo	Multi-4C/LPCle D-sub 9-pin Male Combo (RS-422/485) Board, CD (Driver, Manual and Utility)

## Dimension

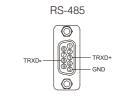


unit: mm

# Pin Assignment







**Sales**: marketing@sysbas.com **Technical Support**: www.solvline.com